# Women's Epee Individual (Canberra)

Results

# Women's Epee Individual (Canberra)

#### **Fencers**

Number of Fencers = 43

Name	First Name	State/ Country
ALLARDICE	Jane	60
BALLARD	Annabelle	60
BLENDER	Marion	40
BOND	Carol	50
BRILL	Katherine	60
BUCHANAN	Tanya	40
COOKSEY	Janet	70
DOBSON-BLOCK	Angela	50
ELLIS	Isobel	60
FERGUSON	Nadine	40
GRANT	Karen	50
HULL	Nicola	40
HUTCHISON	Jane	60
HUZEL	Lisa	50
KIRBY	Maria	50
KOSCHIER	Susannah	40
LAANSOO	Karen Ann	40
MARSHALL	Simone	40
MCNAMARA	Moya	60
MORRIS	Bronwyn	50
MURPHY	Cerridwyn	40
NICOLSON-BIGGS	Mhairi	50
NIEUWENHUIS	Cecilia	60
NUTT	Abigail	40
OLIVER	Caryl	60
ONIYE	Margaret	50
OSVATH	Sarah	50
PEARCE	Julie	50
PRICE	Alison	50
RAMAGE	Benita	40
ROBINSON	Lynette	50
SCHORTMANN	Jutta	50
SCHWARZ	Sandra	70
SEGGIE	Julie	60
SHEPHERD-FOSTER	Patricia	70
SIGNORILE	Pearl	40
SMITH	Lorna	40

SOPRU	Coraine	70
STEWART	Rebecca	40
SYME	Catherine	60
TAIT	Margaret	50
WILKS	Victoria	50
YEUNG	Melissa	40

## **Poules**

Roun	Round 1 - Poule 1									Ind.	HS
50	KIRBY, Maria		2	3	V3	3	1	V	0.333	-7	17
40	NUTT, Abigail	٧		V	٧	٧	٧	V	1.000	17	30
40	STEWART, Rebecca	٧	1		٧	4	2	V	0.500	0	22
70	SOPRU, Coraine	2	2	3		3	1	V	0.167	-7	16
40	LAANSOO, Karen Ann	٧	3	٧	٧		V3	V	0.833	10	26
40	HULL, Nicola	V4	4	٧	V3	1		V	0.667	8	22
70	SHEPHERD-FOSTER, Patricia	3	1	1	2	0	2		0.000	-21	9

Round 1 – Poule 2									Ind.	HS
70	SCHWARZ, Sandra		3	V	V	3	3	0.400	-3	19
40	FERGUSON, Nadine	٧		V	V	V	4	0.800	11	24
40	RAMAGE, Benita	4	2		V	2	3	0.200	-7	16
40	KOSCHIER, Susannah	3	1	3		V	1	0.200	-10	13
50	GRANT, Karen	٧	2	V	3		1	0.400	-4	16
50	ONIYE, Margaret	٧	٧	V	V	V		1.000	13	25

Round 1 - Poule 3										HS
60	BALLARD, Annabelle		V	2	V4	3	٧	0.600	3	19
50	DOBSON-BLOCK, Angela	1		2	٧	V	4	0.400	-3	17
50	OSVATH, Sarah	V	V		٧	V	٧	1.000	17	25
60	MCNAMARA, Moya	3	4	2		V	٧	0.400	0	19
40	MARSHALL, Simone	V	1	2	4		٧	0.400	-5	17
60	NIEUWENHUIS, Cecilia	2	V	0	1	4		0.200	-12	12

Round 1 - Poule 4									Ind.	HS
60	ALLARDICE, Jane		4	٧	٧	V4	2	0.600	1	20
40	YEUNG, Melissa	٧		V	٧	2	4	0.600	3	21
60	ELLIS, Isobel	3	2		٧	1	2	0.200	-8	13
50	MORRIS, Bronwyn	3	2	1		4	3	0.000	-12	13
50	HUZEL, Lisa	3	٧	V	٧		V	0.800	8	23
60	OLIVER, Caryl	V	V	V	V	4		0.800	8	24

Round 1 - Poule 5								V/M	Ind.	HS
50	NICOLSON-BIGGS, Mhairi		4	1	4	V	2	0.200	-8	16
50	WILKS, Victoria	V		V	V	1	3	0.600	1	19
40	BUCHANAN, Tanya	V	4		V	۷3	4	0.600	6	21
50	ROBINSON, Lynette	V	3	2		2	2	0.200	-8	14
50	TAIT, Margaret	4	V2	2	V		V	0.600	4	18
60	HUTCHISON, Jane	V	V	V	V3	3		0.800	5	21

Round 1 – Poule 6	V/M	Ind.	HS	l
-------------------	-----	------	----	---

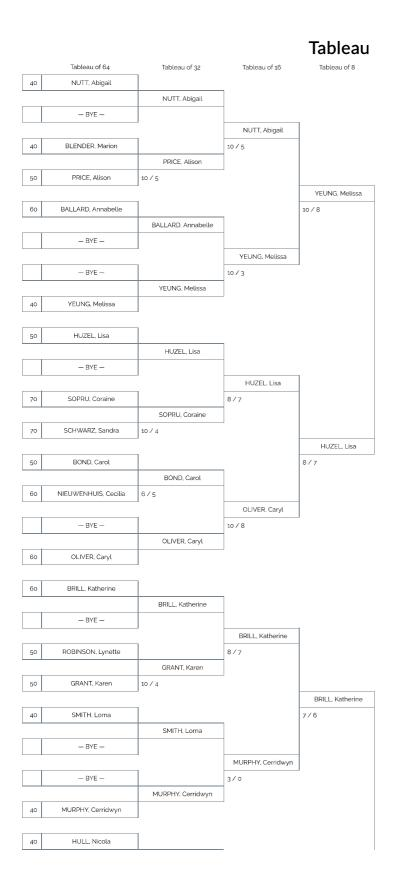
50	PEARCE, Julie		V	V	V	V	V	1.000	14	25
60	SYME, Catherine	2		3	4	V	٧	0.400	-2	19
50	SCHORTMANN, Jutta	0	٧		٧	٧	٧	0.800	3	20
70	COOKSEY, Janet	4	٧	2		4	4	0.200	-5	19
50	PRICE, Alison	2	3	4	V		4	0.200	-6	18
40	SIGNORILE, Pearl	3	3	3	V	٧		0.400	-4	19

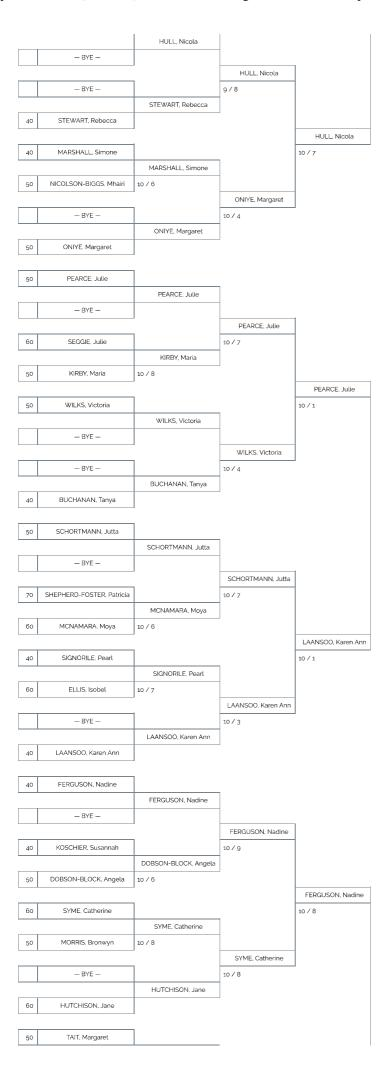
Round 1 - Poule 7									Ind.	HS
40	MURPHY, Cerridwyn		٧	V	V	V4	2	0.800	2	21
40	BLENDER, Marion	4		V	4	2	2	0.200	-6	17
60	SEGGIE, Julie	3	3		2	V1	4	0.200	-7	13
50	BOND, Carol	4	٧	V		1	3	0.400	-3	18
40	SMITH, Lorna	3	V	0	V		3	0.400	3	16
60	BRILL, Katherine	٧	V	V	V	V		1.000	11	25

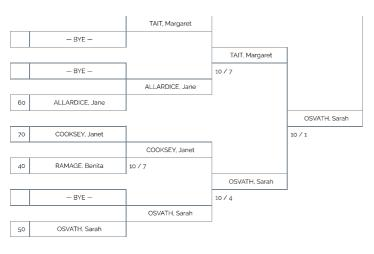
# **Results after Poules**

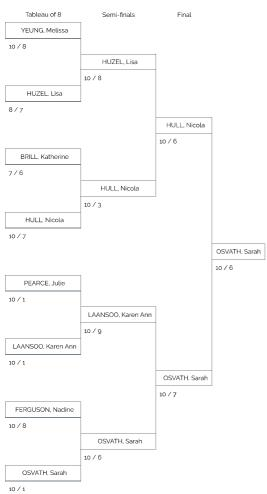
Rank	Name	State/
Kalik	Name	Country
1	NUTT, Abigail	AUS
2	OSVATH, Sarah	AUS
3	PEARCE, Julie	AUS
4	ONIYE, Margaret	ENG
5	BRILL, Katherine	NZL
6	LAANSOO, Karen Ann	CAN
7	FERGUSON, Nadine	AUS
8	OLIVER, Caryl	ENG
9	HUZEL, Lisa	CAN
10	HUTCHISON, Jane	ENG
11	SCHORTMANN, Jutta	AUS
12	MURPHY, Cerridwyn	AUS
13	HULL, Nicola	ENG
14	BUCHANAN, Tanya	AUS
15	TAIT, Margaret	SCO
16	YEUNG, Melissa	AUS
17	BALLARD, Annabelle	AUS
18	ALLARDICE, Jane	AUS
19	WILKS, Victoria	AUS
20	STEWART, Rebecca	AUS
21	SMITH, Lorna	SCO
22	MCNAMARA, Moya	ENG
23	SYME, Catherine	AUS
24	SCHWARZ, Sandra	AUS
25	BOND, Carol	AUS
26	DOBSON-BLOCK, Angela	AUS
27	SIGNORILE, Pearl	RSA
28	GRANT, Karen	SCO
29	MARSHALL, Simone	NZL
30	KIRBY, Maria	AUS
31	COOKSEY, Janet	ENG
32	PRICE, Alison	NZL
33	BLENDER, Marion	AUS
34	RAMAGE, Benita	AUS

35	SEGGIE, Julie	AUS
36	NICOLSON-BIGGS, Mhairi	AUS
37	ROBINSON, Lynette	WAL
38	ELLIS, Isobel	AUS
39	KOSCHIER, Susannah	AUS
40	NIEUWENHUIS, Cecilia	RSA
41	SOPRU, Coraine	AUS
42	MORRIS, Bronwyn	AUS
43	SHEPHERD-FOSTER, Patricia	WAL









#### **Final Results**

Rank	Name	State/	
		Country	
1	OSVATH, Sarah	50	
2	HULL, Nicola	40	
3	LAANSOO, Karen Ann	40	
3	HUZEL, Lisa	50	
5	PEARCE, Julie	50	
6	BRILL, Katherine	60	
7	FERGUSON, Nadine	40	
8	YEUNG, Melissa	40	
9	NUTT, Abigail	40	
10	ONIYE, Margaret	50	

11	OLIVER, Caryl	60
12	SCHORTMANN, Jutta	50
13	MURPHY, Cerridwyn	40
14	TAIT, Margaret	50
15	WILKS, Victoria	50
16	SYME, Catherine	60
17	HUTCHISON, Jane	60
18	BUCHANAN, Tanya	40
19	BALLARD, Annabelle	60
20	ALLARDICE, Jane	60
21	STEWART, Rebecca	40
22	SMITH, Lorna	40
23	MCNAMARA, Moya	60
24	BOND, Carol	50
25	DOBSON-BLOCK, Angela	50
26	SIGNORILE, Pearl	40
27	GRANT, Karen	50
28	MARSHALL, Simone	40
29	KIRBY, Maria	50
30	COOKSEY, Janet	70
31	PRICE, Alison	50
32	SOPRU, Coraine	70
33	SCHWARZ, Sandra	70
34	BLENDER, Marion	40
35	RAMAGE, Benita	40
36	SEGGIE, Julie	60
37	NICOLSON-BIGGS, Mhairi	50
38	ROBINSON, Lynette	50
39	ELLIS, Isobel	60
40	KOSCHIER, Susannah	40
41	NIEUWENHUIS, Cecilia	60
42	MORRIS, Bronwyn	50
43	SHEPHERD-FOSTER, Patricia	70

## Referees

		Tableau					
Referee	Pools	T64	T32	T16	Т8	Semi- Final	Final
CRAWFORD, Anna	1	-	-	-	_	-	-
DI PASQUALE, Robert	1	1	4	_	1	-	_
DOUVIS, Andreas	_	2	3	2	_	2	1
FAWKES, Boston	1	_	_	_	_	_	-
HOELLER, Michael	1	2	_	2	_	-	_
KAMYNINA, Anna	_	-	-	-	_	2	1
KOVRUNYKH, Andrei	_	-	_	_	_	-	1
MASAHIKO, Kai	_	2	-	-	_	-	-
MENTOR, Victoria	_	_	_	_	1	_	-
NELSON, Michael	1	-	2	_	_	-	_
PAYNE, Nick	1	2	2	2	1	-	_
SHACKELTON, Nicola	_	_	2	_	_	2	1
SPEAKMAN, Adrian	1	2	3	2	1	2	_

7 av 8