

Cape Coast (GHA) 28.02.2020 - 4:00 PM

OFFICIAL

Foil Men's

Individual



U15

Participants

Nation	Name	yob	Hand	gender	Seeding rank	License	present
ALG	FELLAH Dani-Adem	2005	R	М	1.9999	2147483647	yes
	1 Participants (1 present)						
EGY	BAHI Mohamed	2005	R	М	1.9999	0	yes
	1 Participants (1 present)						
GHA	BISMARK Aladugo	2007	R	М	1.9999		yes
	OWUSU Rabbi	2006	R	М	1.9999		yes
	2 Participants (2 present)						

3 Nations, 4 Participants (4 present)





Cape Coast (GHA) 28.02.2020 - 4:00 PM

OFFICIAL

Foil Men's

Individual



U15

Initial seeding

Plac	Place Seeding points Nation Name		gender present				
Т	9 000	EGY	BAHI Mohamed	M	yes		
Т	9 000	GHA	OWUSU Rabbi	M	yes		
Т	9 000	ALG	FELLAH Dani-Adem	M	yes		
Т	9 000	GHA	BISMARK Aladugo	M	yes		

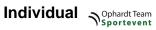




Cape Coast (GHA) 28.02.2020 - 4:00 PM

OFFICIAL

Foil Men's



U15

Technical directory and other commissions

Observer

Novac Perovic

Delegate of referee commission

Salah Ferjani

Competition manager

Hassane Zouari



CONFEDERATION AFRICAINE D'ESCRIME AFRICAN FENCING CONFEDERATION

African Championships

Cape Coast (GHA) 28.02.2020 - 4:00 PM

OFFICIAL

Foil Men's

Individual \(\gamma^{Ophardt Team} \)

U15

Format

Participants

First round 28.02. 16:00 4 Participants

4 Participants 1 Pools 4 Pool size

4 Qualified By index (all equals are qualified)

0% Eliminated

Parameter Fencing (FIE) rules move to Nation

This round is taken into account for seeding of direct elimination.

Hits: 5 Time: 3 min

Direct elimination

28.02. 16:45

Table of 4 with place 3

4 Qualifiers

Ranks	Suite	Table	Time	Draws
1 - 4	Α	T4	28.02 16:45	

Final of 4

Places 1-4 to be fenced

Time: 3 x 3 min

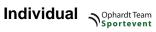




Cape Coast (GHA) 28.02.2020 - 4:00 PM

OFFICIAL

Foil Men's



U15

First round

Pool 1 16:00 | Piste 2

COSTANZO Vincenzo, ITA

Name		Nation	No.	1	2	3	4	٧	TD	TR	I1	12	Place
OWUSU Rabbi	GHA		1		0	0	٧	1	5	11	0.333	-6	3.
FELLAH Dani-Adem	ALG		2	V		V	V	3	15	1	1.000	14	1.
BAHI Mohamed	EGY		3	V	1		V	2	11	6	0.667	5	2.
BISMARK Aladugo	GHA		4	1	0	1		0	2	15	0.000	-13	4.

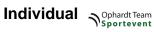




Cape Coast (GHA) 28.02.2020 - 4:00 PM

OFFICIAL

Foil Men's



U15

First round

Place	Nation	Name	V	М	TD	TR	Index 1	Index 2	В	Q
1	ALG	FELLAH Dani-Adem	3	3	15	1	1.000	14		Q
2	EGY	BAHI Mohamed	2	3	11	6	0.667	5		Q
3	GHA	OWUSU Rabbi	1	3	5	11	0.333	-6		Q
4	GHA	BISMARK Aladugo	0	3	2	15	0.000	-13		Q

Legend: V = Victory, M = Match, TD = Hits given, TR = Hits received, Index 1 = V / M, Index 2 = TD - TR, Q = Qualified, E = Eliminated, B = Barrage



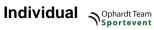


Cape Coast (GHA) 28.02.2020 - 4:00 PM

OFFICIAL

Foil Men's

U15



Seeding list Direct elimination

Place	Nation	Name	٧	М	TD	TR	Index 1	Index 2	T	
1	ALG	FELLAH Dani-Adem	3	3	15	1	1.000	14		
2	EGY	BAHI Mohamed	2	3	11	6	0.667	5		
3	GHA	OWUSU Rabbi	1	3	5	11	0.333	-6		
4	GHA	BISMARK Aladugo	0	3	2	15	0.000	-13		





Cape Coast (GHA) 28.02.2020 - 28.02.2020

Foil Men's

Individual $\eta^{Ophardt Team}_{Sportevent}$

U15

J Place 3 / 4		
Piste	GHA	
BISMARK Aladugo (4) OWUSU Rabbi (3)	GHA	Piste

I Semi-Final		K Final
Piste 2	Fri 16:45	

	Piste 2	Fri	16:45				
1	FELLAH Dani-Adem	ALG	V				
4	BISMARK Aladugo	GHA	2				
	R: COSTANZO Vincenzo (ITA) Piste 2	Fri	Fri 17:00				
3	OWUSU Rabbi	GHA	2				
2	BAHI Mohamed EGY						

Piste 2		Fri 17:30
FELLAH Dani-Adem	ALG	V
BAHI Mohamed	EGY	5
R: COSTANZO Vincenzo (ITA)		

CONFEDERATION AFRICAINE D'ESCRIME AFRICAN FENCING CONFEDERATION

African Championships

Cape Coast (GHA) 28.02.2020 - 4:00 PM

preliminary

Foil Men's

Individual



U15

Final placement

Place	Nation	Name	yob
1	ALG	FELLAH Dani-Adem	2005
2	EGY	BAHI Mohamed	2005
3	GHA	BISMARK Aladugo	2007
3	GHA	OWUSU Rabbi	2006





Cape Coast (GHA) 28.02.2020 - 4:00 PM

OFFICIAL

Foil Men's

Individual

Sportevent

U15

Referees activity

Nation	Ере	e Fo	il Sabr	re Name	Poo	ls I	J	K	Ref	Vid	Ass
ALG	В	В	В	HADI Islam Bilel					0	0	0
CIV		В		BEUGRE Djedjh Christian Noel					0	0	0
EGY	В	В	В	KHALED Amr					0	0	0
GRE	В	В		HATZOPOULOS Eleftherios					0	0	0
ITA		В	В	COSTANZO Vincenzo	1	2		1	4	0	0
SEN	В	В		DIOP Baytir Sidy					0	0	0

6 Referees





Cape Coast (GHA) 28.02.2020 - 4:00 PM

OFFICIAL

Foil Men's

Individual



U15

Medalist

Medal	Nation	Name	yob
Gold	ALG	FELLAH Dani-Adem	2005
Silver	EGY	BAHI Mohamed	2005
Bronze	GHA	OWUSU Rabbi	2006
Bronze	GHA	BISMARK Aladugo	2007





Cape Coast (GHA) 24.02.2020 - 29.03.2020



Medal table

U17

Nation	Gold	Silver	Bronze	Total sum
EGY	4	5	8	17
ALG	2	1	1	4
TUN	0	0	2	2
TOG	0	0	1	1

U20

Nation	Gold	Silver	Bronze	Total sum
EGY	10	4	5	19
ALG	2	3	4	9
TUN	0	2	4	6
RSA	0	1	2	3
SEN	0	1	1	2
LBA	0	1	0	1
TOG	0	0	1	1
GHA	0	0	1	1

U15

Nation	Gold	Silver	Bronze	Total sum
EGY	3	1	1	5
ALG	1	0	0	1
GHA	0	2	6	8
UGA	0	1	0	1
TOG	0	0	2	2
NGR	0	0	1	1

total

Nation	Gold	Silver	Bronze	Total sum
EGY	17	10	14	41
ALG	5	4	5	14
GHA	0	2	7	9
TUN	0	2	6	8
RSA	0	1	2	3
SEN	0	1	1	2
LBA	0	1	0	1
UGA	0	1	0	1
TOG	0	0	4	4
NGR	0	0	1	1

U17

Continent	Gold	Silver	Bronze	Total sum
af	6	6	12	24



© Ophardt Team Sportevent License: Sonja Lange Document ID: FE_FIE_0014 28.02.2020 18:19



Cape Coast (GHA) 24.02.2020 - 29.03.2020



total

Continent	Gold	Silver	Bronze	Total sum
af	22	22	40	84

U20

Continent	Gold	Silver	Bronze	Total sum
af	12	12	18	42

U15

Continent	Gold	Silver	Bronze	Total sum
af	4	4	10	18





Cape Coast (GHA) 24.02.2020 - 29.03.2020



Cup of nations

U17

Nation	Total sum	Foil Women's Individual	Epee Men's Individual	Sabre Men's Individual	Foil Men's Individual	Epee Women's Individual	Sabre Women's Individual
EGY	516	74	86	98	74	92	92
ALG	166	60	26	0	32	0	48
GHA	108	16	26	14	14	22	16
RSA	90	8	30	0	30	22	0
TOG	88	16	22	14	0	36	0
NGR	40	0	8	0	8	16	8
TUN	40	20	0	0	20	0	0
SEN	30	0	0	14	0	8	8
LBA	24	0	24	0	0	0	0
UGA	14	0	0	0	0	0	14
ANG	14	0	0	0	0	14	0


U20

Nation	Total sum	Foil Women's Individual	Epee Men's Individual	Sabre Men's Individual	Foil Men's Individual	Epee Women's Individual	Sabre Women's Individual	Foil Women's Team	Foil Men's Team	Epee Women's Team	Epee Men's Team	Sabre Women's Team	Sabre Men's Team
EGY	672	74	92	86	86	92	56	32	32	32	32	26	32
ALG	288	60	16	0	40	20	68	26	26	0	0	32	0
GHA	240	16	16	32	16	24	28	18	16	18	18	18	20
RSA	224	16	30	22	38	44	8	0	20	26	20	0	0
TUN	196	20	14	40	14	22	46	0	0	20	0	20	0
SEN	128	0	28	14	0	20	8	0	0	16	16	0	26
TOG	92	8	12	8	0	16	0	20	0	14	14	0	0
LBA	60	0	34	0	0	0	0	0	0	0	26	0	0
NGR	38	0	4	0	16	0	0	0	18	0	0	0	0
UGA	8	0	0	0	0	0	8	0	0	0	0	0	0

U15

Nation	Total sum	Foil Women's Individual	Foil Men's Individual	Epee Women's Individual	Epee Men's Individual	Sabre Women's Individual	Sabre Men's Individual	Foil Women's Team	Epee Men's Team	Epee Women's Team	Sabre Men's Team	Foil Men's Team	Sabre Women's Team
GHA	254	0	40	0	80	68	66	0	0	0	0	0	0
EGY	142	20	26	0	32	32	32	0	0	0	0	0	0
TOG	54	34	0	20	0	0	0	0	0	0	0	0	0
NGR	34	0	0	34	0	0	0	0	0	0	0	0	0
ALG	32	0	32	0	0	0	0	0	0	0	0	0	0
UGA	26	0	0	0	0	26	0	0	0	0	0	0	0
RSA	14	0	0	0	0	14	0	0	0	0	0	0	0

total





© Ophardt Team Sportevent License: Sonja Lange Document ID: FE_FIE_0015 28.02.2020 18:19



Cape Coast (GHA) 24.02.2020 - 29.03.2020



Nation	Total sum	Foil Women's Individual		Sabre Men's Individual	Foil Men's Individual	Epee Women's Individual				Sabre Men's Individual	Foil Men's Individual		Women's	Foil Women's Individual			Foil Men's Team	w
EGY	1330	74	86	98	74	92	92	74	92	86	86	92	56	20	32	26	32	0
GHA	602	16	26	14	14	22	16	16	16	32	16	24	28	0	18	40	16	0
ALG	486	60	26	0	32	0	48	60	16	0	40	20	68	0	26	32	26	0
RSA	328	8	30	0	30	22	0	16	30	22	38	44	8	0	0	0	20	0
TUN	236	20	0	0	20	0	0	20	14	40	14	22	46	0	0	0	0	0
TOG	234	16	22	14	0	36	0	8	12	8	0	16	0	34	20	0	0	2
SEN	158	0	0	14	0	8	8	0	28	14	0	20	8	0	0	0	0	0
NGR	112	0	8	0	8	16	8	0	4	0	16	0	0	0	0	0	18	3
LBA	84	0	24	0	0	0	0	0	34	0	0	0	0	0	0	0	0	0
UGA	48	0	0	0	0	0	14	0	0	0	0	0	8	0	0	0	0	0
ANG	14	0	0	0	0	14	0	0	0	0	0	0	0	0	0	0	0	0





Cape Coast (GHA) 24.02.2020 - 29.03.2020



Statistics

U17

Nations

Nation	Continent	Total sum	Foil Women's Individual	Epee Men's Individual	Sabre Men's Individual	Foil Men's Individual	Epee Women's Individual	Sabre Women's Individual
ALG	AF	8/0	3	1	0	1	0	3
ANG	AF	2/0	0	1	0	0	1	0
EGY	AF	24/0	4	4	4	4	4	4
GHA	AF	11/0	2	3	1	1	2	2
LBA	AF	3/0	0	3	0	0	0	0
NGR	AF	5/0	0	1	0	1	2	1
RSA	AF	9/0	1	3	0	3	2	0
SEN	AF	3/0	0	0	1	0	1	1
TOG	AF	9/0	3	2	1	0	3	0
TUN	AF	2/0	1	0	0	1	0	0
UGA	AF	1/0	0	0	0	0	0	1

11 Nations

11 Nations





Cape Coast (GHA) 24.02.2020 - 29.03.2020



Number of athletes in the Top 32 of the rankings

Total sum	Foil Women's Individual	Epee Men's Individual	Sabre Men's Individual	Foil Men's Individual	Epee Women's Individual	Sabre Women's Individual
0	0	0	0	0	0	0

Gender distribution per discipline

	Total sum	Foil Women's Individual	Epee Men's Individual	Sabre Men's Individual	Foil Men's Individual	Epee Women's Individual	Sabre Women's Individual
male	36/0	0	18	7	11	0	0
female	41/0	14	0	0	0	15	12

Continents

Continent	Total sum	Foil Women's Individual	Epee Men's Individual	Sabre Men's Individual	Foil Men's Individual	Epee Women's Individual	Sabre Women's Individual
af	77	14	18	7	11	15	12

Delegation size

Delegation size	Total sum
1	1
2	2
3	2
4	1
7	2
8	1
9	1
24	1





Cape Coast (GHA) 24.02.2020 - 29.03.2020



U20

Nations

Nation	Continen	t Total sum	Foil Women's Individual	Epee Men's Individual	Sabre Men's Individual	Foil Men's Individual	Epee Women's Individual	Sabre Women's Individual	Foil Women's Team	Foil Men's Team	Epee Women's Team	Epee Men's Team	Sabre Women's Team	Sabre Men's Team
ALG	AF	12/3	3	2	0	2	1	4	1	1	0	0	1	0
EGY	AF	24/6	4	4	4	4	4	4	1	1	1	1	1	1
GHA	AF	20/6	2	4	4	2	4	4	1	1	1	1	1	1
LBA	AF	4/1	0	4	0	0	0	0	0	0	0	1	0	0
NGR	AF	3/1	0	1	0	2	0	0	0	1	0	0	0	0
RSA	AF	16/3	2	3	2	4	4	1	0	1	1	1	0	0
SEN	AF	7/3	0	2	1	0	3	1	0	0	1	1	0	1
TOG	AF	7/3	1	2	1	0	3	0	1	0	1	1	0	0
TUN	AF	9/2	1	1	2	1	2	2	0	0	1	0	1	0
UGA	AF	1/0	0	0	0	0	0	1	0	0	0	0	0	0

10 Nations

10 Nations





Cape Coast (GHA) 24.02.2020 - 29.03.2020



Number of athletes in the Top 32 of the rankings

 Total sum	Foil Women's Individual	Epee Men's Individual	Sabre Men's Individual	Foil Men's Individual	Epee Women's Individual	Sabre Women's Individual	Foil Women's Team	Foil Men's Team	Epee Women's Team	Epee Men's Team	Sabre Women's Team	Sabre Men's Team
23	1	3	3	2	1	1	2	1	3	2	3	1

Gender distribution per discipline

	Total sum	Foil Women's Individual	Epee Men's Individual	Sabre Men's Individual	Foil Men's Individual	Epee Women's Individual	Sabre Women's Individual	Foil Women's Team	Foil Men's Team	Epee Women's Team	Epee Men's Team	Sabre Women's Team	Sabre Men's Team
male	52/14	0	23	14	15	0	0	0	5	0	6	0	3
female	51/14	13	0	0	0	21	17	4	0	6	0	4	0

Continents

Continent	Total sum	Foil Women's Individual	Epee Men's Individual	Sabre Men's Individual	Foil Men's Individual	Epee Women's Individual	Sabre Women's Individual	Foil Women's Team	Foil Men's Team	Epee Women's Team	Epee Men's Team	Sabre Women's Team	Sabre Men's Team
af	131	13	23	14	15	21	17	4	5	6	6	4	3

Delegation size

Delegation size	Total sum	
1	1	
3	1	
4	1	
7	2	
9	1	
12	2	
19	1	
24	1	



© Ophardt Team Sportevent License: Sonja Lange Document ID: FE_FIE_0016 28.02.2020 18:19



Cape Coast (GHA) 24.02.2020 - 29.03.2020



U15

Nations

Nation	Continent	t Total sum	Foil Women's Individual	Foil Men's Individual	Epee Women's Individual	Epee Men's Individual	Sabre Women's Individual	Sabre Men's Individual	Foil Women's Team	Epee Men's Team	Epee Women's Team	Sabre Men's Team	Foil Men's Team	Sabre Women's Team
ALG	AF	1/0	0	1	0	0	0	0	0	0	0	0	0	0
ANG	AF	1/0	0	0	1	0	0	0	0	0	0	0	0	0
EGY	AF	9/0	3	1	2	1	1	1	0	0	0	0	0	0
GHA	AF	14/0	0	2	0	4	4	4	0	0	0	0	0	0
NGR	AF	2/0	0	0	2	0	0	0	0	0	0	0	0	0
RSA	AF	1/0	0	0	0	0	1	0	0	0	0	0	0	0
TOG	AF	3/0	2	0	1	0	0	0	0	0	0	0	0	0
UGA	AF	1/0	0	0	0	0	1	0	0	0	0	0	0	0

8 Nations

8 Nations





Cape Coast (GHA) 24.02.2020 - 29.03.2020



Number of athletes in the Top 32 of the rankings

 Total sum	Foil Women's Individual	Foil Men's Individual	Epee Women's Individual	Epee Men's Individual	Sabre Women's Individual	Sabre Men's Individual	Foil Women's Team	Epee Men's Team	Epee Women's Team	Sabre Men's Team	Foil Men's Team	Sabre Women's Team
0	0	0	0	0	0	0	0	0	0	0	0	0

Gender distribution per discipline

	Total sum	Foil Women's Individual	Foil Men's Individual	Epee Women's Individual	Epee Men's Individual	Sabre Women's Individual	Sabre Men's Individual	Foil Women's Team	Epee Men's Team	Epee Women's Team	Sabre Men's Team	Foil Men's Team	Sabre Women's Team
male	14/0	0	4	0	5	0	5	0	0	0	0	0	0
female	18/0	5	0	6	0	7	0	0	0	0	0	0	0

Continents

Continent	Total sum	Foil Women's Individual	Foil Men's Individual	Epee Women's Individual	Epee Men's Individual	Sabre Women's Individual	Sabre Men's Individual	Foil Women's Team	Epee Men's Team	Epee Women's Team	Sabre Men's Team	Foil Men's Team	Sabre Women's Team
af	32	5	1	6	5	7	5	0	Λ	0	Λ	Λ	0

Delegation size

Delegation size	Total sum
1	4
2	1
3	1
9	1
13	1

